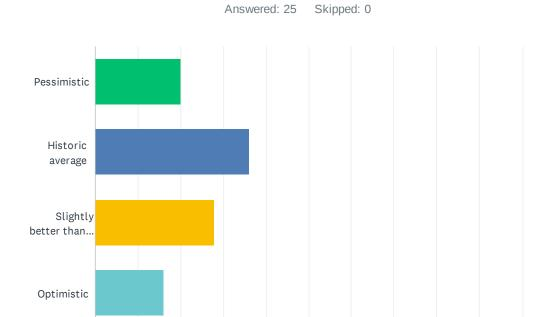
Q1 What is your prediction for Eagle County's economy for the next year?



40%

50%

60%

70%

0%

10%

20%

30%

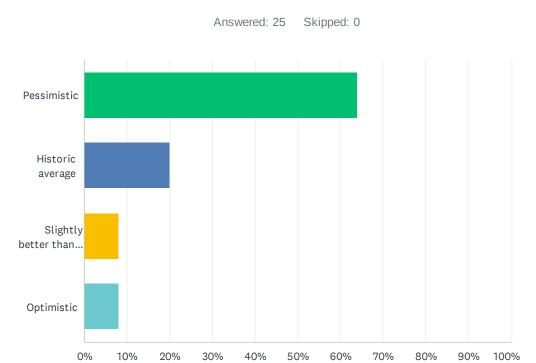
80%

90%

100%

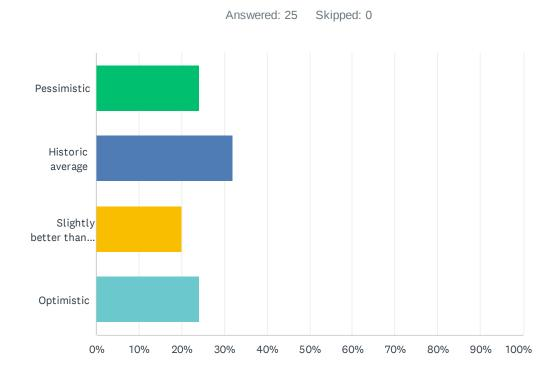
ANSWER CHOICES	RESPONSES	
Pessimistic	20.00%	5
Historic average	36.00%	9
Slightly better than average	28.00%	7
Optimistic	16.00%	4
TOTAL		25

Q2 What are your predictions for your ability to hire and retain employees in the coming year?



ANSWER CHOICES	RESPONSES	
Pessimistic	64.00%	16
Historic average	20.00%	5
Slightly better than average	8.00%	2
Optimistic	8.00%	2
TOTAL		25

Q3 What are your predictions for your own business health in the coming year?



ANSWER CHOICES	RESPONSES	
Pessimistic	24.00%	6
Historic average	32.00%	8
Slightly better than average	20.00%	5
Optimistic	24.00%	6
TOTAL		25